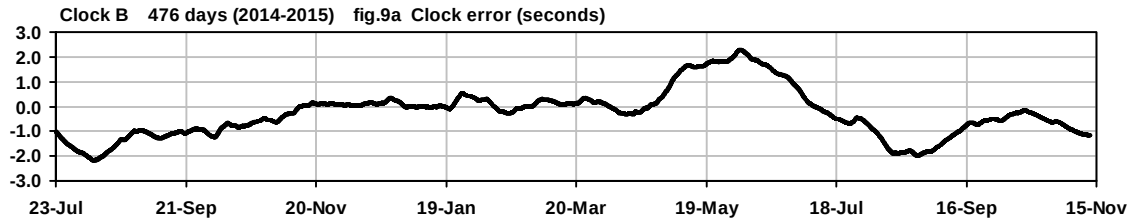
Clock B 476 days (2014-2015) fig.9a Clock error (seconds)
3.0
2.0
1.0
0.0
-1.0
-2.0
-3.0
23-Jul
21-Sep
20-Nov
19-Jan
20-Mar
19-May
18-Jul
16-Sep
15-Nov

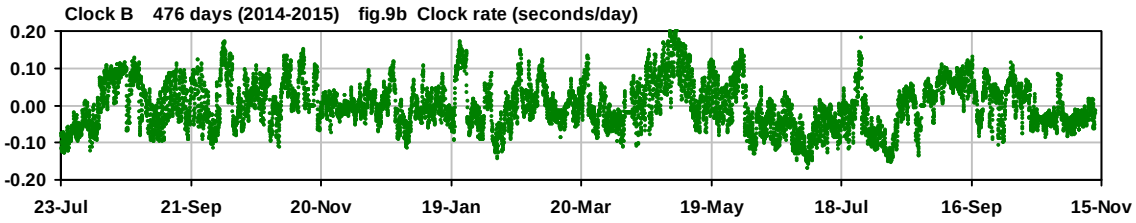
Clock B 476 days (2014-2015) fig.9b Clock rate (seconds/day)
0.20
0.10
0.00
-0.10
-0.20
23-Jul
21-Sep
20-Nov
19-Jan
20-Mar
19-May
18-Jul
16-Sep
15-Nov

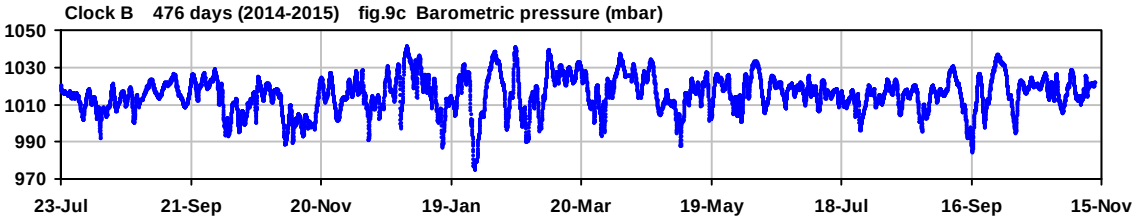
Clock B 476 days (2014-2015) fig.9c Barometric pressure (mbar)
1050
1030
1010
990
970
23-Jul
21-Sep
20-Nov
19-Jan
20-Mar
19-May
18-Jul
16-Sep
15-Nov

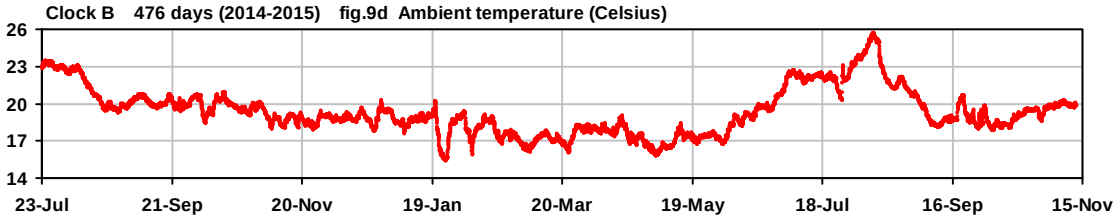
Clock B 476 days (2014-2015) fig.9d Ambient temperature (Celsius)
26
23
20
17
14
23-Jul
21-Sep
20-Nov
19-Jan
20-Mar
19-May
18-Jul
16-Sep
15-Nov

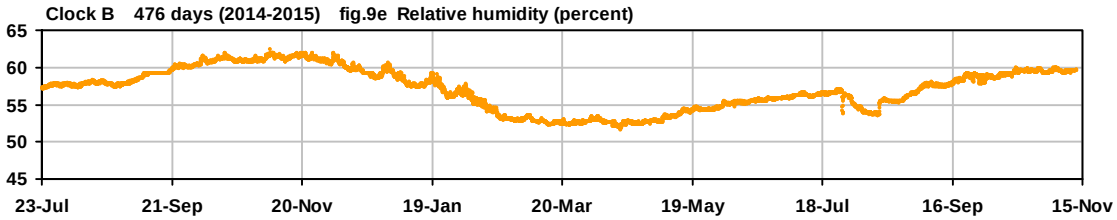
Clock B 476 days (2014-2015) fig.9e Relative humidity (percent)
65
60
55
50
45
23-Jul
21-Sep
20-Nov
19-Jan
20-Mar
19-May
18-Jul
16-Sep
15-Nov

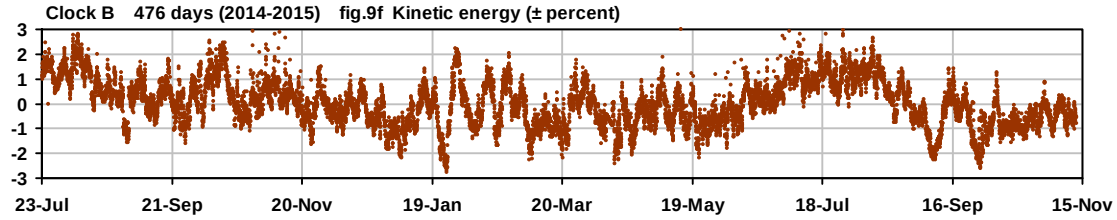
Clock B 476 days (2014-2015) fig.9f Kinetic energy (± percent)
3
2
1
0
-1
-2
-3
23-Jul
21-Sep
20-Nov
19-Jan
20-Mar
19-May
18-Jul
16-Sep
15-Nov